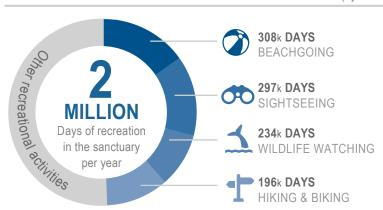




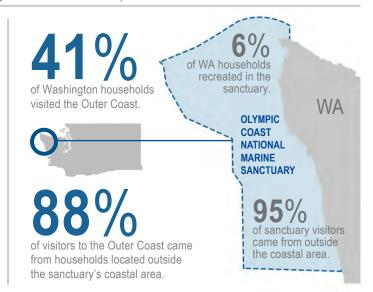
## RECREATION IN AND ALONG February 2 OLYMPIC COAST NATIONAL MARINE SANCTUARY

Published February 2017

VISITATION AND INTENSITY (by Washington households in 2014)



833,000 ANNUAL RECREATIONAL TRIPS



## **APPROVAL RATINGS**

VISITORS' FAVORITES



## HIGHEST RATINGS



Beach/Shore **Cleanliness** 



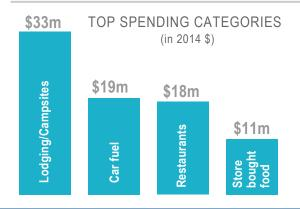
Clean Water



Unobstructed **Natural Views** 

Relative to other priorities, visitors rated the above sanctuary characteristics among the highest in terms of importance and satisfaction.

## **ANNUAL ECONOMIC IMPACTS**



Spent by households while recreating in the sanctuary

1,200

Generated in local economy



Income generated for businesses and people in local economy

For more information: http://sanctuaries.noaa.gov/science/socioeconomic/olympiccoast